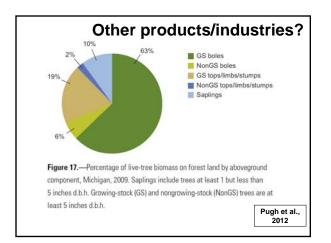


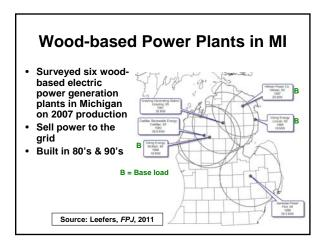
#### Payroll and Employment by Forest Products Employers, 2007


Industry Sector	Number of Establishments	Annual Payroll in \$1000s	Number of Employees
Forestry & logging & support activities	441	D	<2,499*
Wood products manufacturing	1,573	397,266	11,878
Paper manufacturing	238	615,831	12,948
Wood cabinets & furniture	270	148,652	4,428
Total Potter-Witter, 2010	2,522	1,161,749	29,254

## Payroll and Employment by Forest Products Employers, Trends

- Value of shipments down, but still significant
- Number of establishments down considerably
- Number of workers down, but still around 26,000
- But, industrial activity is starting to pick up...



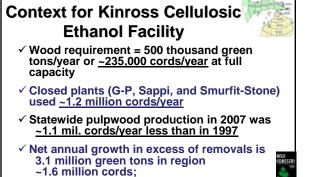




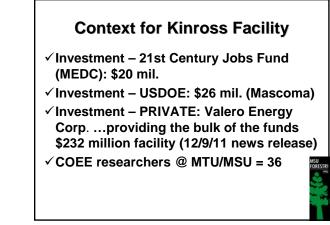
## Preliminary Electric Power Results

- 133 direct jobs with \$10.6 million in employee compensation.
- 356 indirect jobs with \$11.3 million in employee compensation.
- 197 induced jobs with \$6.1 million in employee compensation.
- TOTAL: <u>686 jobs</u> and <u>\$28.0 million</u> in employee compensation. Wind = ~ 24 jobs

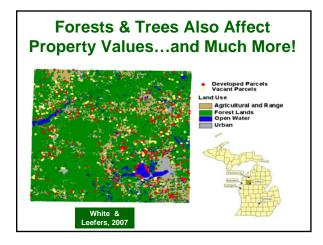
2012



~845,000 hardwood cords/year







# Michigan forests:

- Are diverse and growing
- Are expanding in area
- Are high quality especially hardwoods
- Removals can't keep up with growth
- New opportunities exist

Forest industry will rebound with the economy



#### Acknowledgements

- Scott Pugh
- Mike Vasievich
- Mike Retzlaff
- Dave Neumann
- Karen Potter-Witter

